SHIPBOARD/AC POWER BUS VOLTAGE SUPPRESSOR

RTCA DO-160G COMPLIANT PRODUCT



DESCRIPTION

The 60 & 90KS Series of devices are designed in accordance with DOD-STD-1399, section 300 interface standard and MIL-STD704A for shipboard systems, electrical power and alternating current. When large voltage transients endanger voltage sensitive components, this series provides reliable protection against power interruptions and shore power switch-over.

This series can be screened upon request for military requirements in accordance with MIL-PRF-19500 (applicable tests).

FEATURES

- RTCA DO-160G COMPLIANT PRODUCT
- DOD-STD-1399 & MIL-STD-704A Compliant
- 60 & 90 kilowatts Peak Pulse Power per Line (tp = 1.2/50µs)
- Each Device 100% Tested
- 200 Volts Bidirectional

MECHANICAL CHARACTERISTICS

- Hermetically Sealed Glass to Metal Sub-Assemblies
- Approximate Weight: 50 grams
- Flammability Rating UL 94V-0
- Screening Available Upon Request:
 - H1 Submodule Screening (Test Plans 05231 & 05232)
 - H2 Submodule & Module Screening (Test Plan 05233)
 - H3 Submodule & Module Screening with Group B & C Lot Testing (Test Plans 05234 & 05235)

APPLICATIONS

• Aircraft & Shipboard AC Power Protection (Line-Ground)



TYPICAL DEVICE CHARACTERISTICS

RTCA DO-160G COMPLIANT PRODUCT

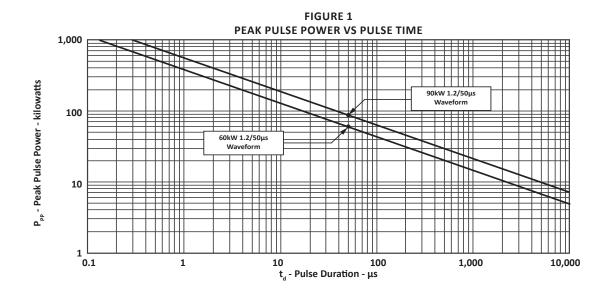
MAXIMUM RATINGS @ 25°C Unless Otherwise Specified				
PARAMETER	SYMBOL	VALUE	UNITS	
Peak Pulse Power (tp = 1.2/50μs) - See Figure 1	P _{pp}	60 & 90	kilowatts	
Operating Temperature	T _L	-55 to 150	°C	
Storage Temperature	T _{stg}	-55 to 150	°C	
Steady State Power Dissipation	-	10.0	Watts	

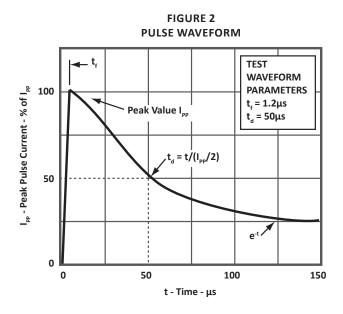
ELECTRICAL CHARACTERISTICS PER LINE @ 25°C Unless Otherwise Specified					
PART NUMBER	RATED STAND-OFF VOLTAGE	MINIMUM BREAKDOWN VOLTAGE	MAXIMUM CLAMPING VOLTAGE (Fig. 2)	MAXIMUM LEAKAGE CURRENT	MAXIMUM PEAK PULSE CURRENT
	V _{wm} VOLTS	@1mA V _(BR) VOLTS	@ I _{pp} V _c VOLTS	@V _{wм} Ι _D μΑ	I _{PPM} AMPS
60KS200C	180	200	335	10	180
90KS200C	180 180	200 200	280 335	0.5 0.5	180 270

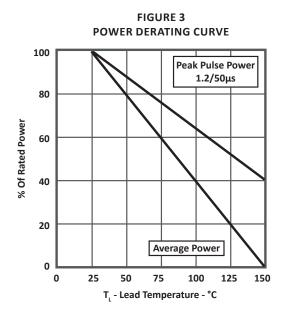
05026.R13 2/23 Page 2 ISO 9001 CERTIFIED COMPANY

TYPICAL DEVICE CHARACTERISTICS

RTCA DO-160G COMPLIANT PRODUCT



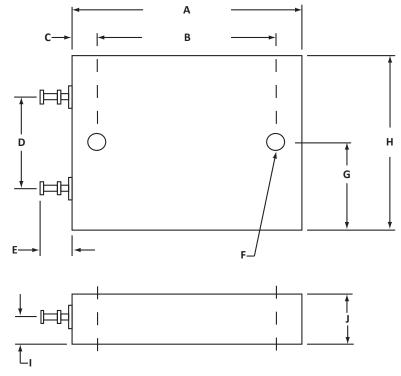




PACKAGE INFORMATION

RTCA DO-160G COMPLIANT PRODUCT

90KS OUTLINE DIMENSIONS					
DIM	MILLIMETERS		INCHES		
DIIVI	MIN	MAX	MIN	MAX	
Α	-	63.50	-	2.50	
В	47.75	48.77	1.88	1.92	
С	6.10	6.60	0.24	0.26	
D	24.89	25.91	0.98	1.02	
Е	-	10.16	-	0.40	
F	4.90 DIA.	5.21 DIA.	0.193 DIA.	0.205 DIA.	
G	22.66	23.06	0.892	0.908	
Н	45.34	46.10	1.785	1.815	
I	6.48	7.49	0.255	0.295	
J	-	13.97	-	0.55	



Note: Recommended torque value for mounting: less than 10 inch pounds

PACKAGE INFORMATION

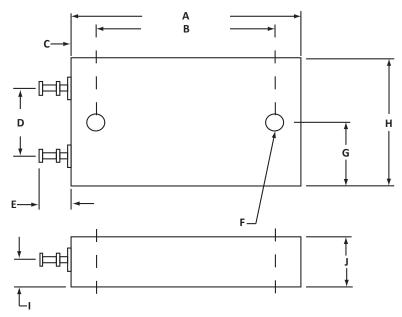
RTCA DO-160G COMPLIANT PRODUCT

60KS OUTLINE DIMENSIONS					
DIM	MILLIMETERS		INCHES		
	MIN	MAX	MIN	MAX	
Α	56.38	57.91	2.22	2.28	
В	49.02	50.03	1.93	1.97	
С	3.43	4.17	0.135	0.165	
D	20.32		0.800		
Е	8.26	9.27	0.325	0.365	
F	3.18 DIA.		0.125 DIA.		
G	16.76	18.29	0.660	0.720	
Н	34.16	35.69	1.345	1.405	
ı	6.35		0.250		
J	11.94	13.46	0.47	0.53	
NOTES					

NOTES

1. Dimensions "D", "F" and "I" are nominal.

1. Marking on Part - logo , date code and part number.



 $\textbf{Note:} \ \textbf{Recommended torque value for mounting:} \ \textbf{less than 10 inch pounds}$

ORDERING INFORMATION				
BASE PART NUMBER	SUBMODULE SCREENING	SUBMODULE & MODULE SCREENING	SUBMODULE & MODULE SCREENING, GROUP B & C LOT TESTING	
60KS200C	H1	H2	НЗ	
90KS200C	H1	H2	H2	
NOTES	•			

05026.R13 2/23 Page 5 ISO 9001 CERTIFIED COMPANY

COMPANY INFORMATION

RTCA DO-160G COMPLIANT PRODUCT

COMPANY PROFILE

In business more than 30 years, ProTek Devices™ is a privately held semiconductor company. The company offers a product line of overvoltage protection that include Transient Voltage Suppressor (TVS) Arrays, Steering Diode Array Hybrids, High-power Components and Modules, as well as Steering Diodes, EMI Filter/TVS Arrays and Thyristor Surge Suppressors. These components deliver circuit protection in electronic systems from numerous overvoltage events. They include lightning; electrostatic discharge (ESD); nuclear electromagnetic pulses (NEMP); inductive switching; and electromagnetic interference (EMI) / radio frequency interference (RFI). ProTek Devices is an ISO 9001 certified company.

CONTACT US

Corporate Headquarters

2929 South Fair Lane Tempe, Arizona 85282 USA

By Telephone

General: 602-431-8101

Sales: & Marketing: 602-414-5109 Customer Service: 602-414-5114

Product Technical Support: 602-414-5107

By Fax

General: 602-431-2288

By E-mail:

Asia Sales: <u>asiasales@protekdevices.com</u>
Europe Sales: <u>europesales@protekdevices.com</u>
U.S. Sales: <u>ussales@protekdevices.com</u>
Distributor Sales: <u>distysales@protekdevices.com</u>
Customer Service: service@protekdevices.com

Customer Service: service@protekdevices.com
Technical Support: support@protekdevices.com

ProTek Devices (Asia Pacific) Pte. Ltd.

8 Ubi Road 2, #06-19

Zervex

Singapore - 408538 Tel: +65-67488312 Fax: +65-67488313

Web

www.protekdevices.com

COPYRIGHT © ProTek Devices 1998 - This literature is subject to all applicable copyright laws and is not for resale in any manner.

SPECIFICATIONS: ProTek reserves the right to change the electrical and or mechanical characteristics described herein without notice

DESIGN CHANGES: ProTek reserves the right to discontinue product lines without notice and that the final judgement concerning selection and specifications is the buyer's and that in furnishing engineering and technical assistance. ProTek assumes no responsibility with respect to the selection or specifications of such products. ProTek makes no warranty, representation or guarantee regarding the suitability of its products for any particular purpose, nor does ProTek assume any liability arising out of the application or use of any product or circuit and specifically disclaims any and all liability without limitation special, consequential or incidental damages.

LIFE SUPPORT POLICY: ProTek Devices products are not authorized for use in life support systems without written consent from the factory