

Transient Voltage Suppressors for ESD Protection

General Description

The LESD5.0T1G is designed to protect voltage sensitive components from ESD and transient voltage events. Excellent clamping capability, low leakage, and fast response time, make these parts ideal for ESD protection on designs where board space is at a premium.

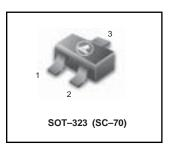
Applications

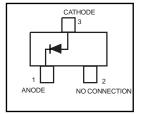
- Cellular phones
- Portable devices
- Digital cameras
- Power supplies

Features

- Small Body Outline Dimensions
- Low Body Height
- Stand-off Voltage: 2.5 V 7.0 V
- Peak Power up to 200 Watts @ 8 x 20 s Pulse
- Low Leakage
- Response Time is Typically < 1 ns
- ESD Rating of Class 3 (> 16 kV) per Human Body Model
- IEC61000-4-2 Level 4 ESD Protection
- IEC61000-4-4 Level 4 EFT Protection
- We declare that the material of product compliance with RoHS requirements.

LESD5.0T1G





ORDERING INFORMATION

Device	Package	Shipping	
LESD5.0T1G	SC-70	3000/Tape & Reel	

Absolute Ratings (T_{amb}=25°C)

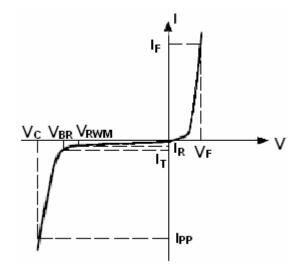
Symbol	Parameter	Value	Units
P _{PP}	Peak Pulse Power (t _p = 8/20μs)	200	W
TL	Maximum lead temperature for soldering during 10s	260	°C
T _{stg}	Storage Temperature Range	-55 to +150	°C
T _{op}	Operating Temperature Range	-40 to +125	°C
T _j	Maximum junction temperature	150	°C
	IEC61000-4-2 (ESD) air discharge contact discharge	±15 ±8	KV
	IEC61000-4-4 (EFT)	40	Α
	ESD Voltage Per Human Body Model	16	KV



LESD5.0T1G

Electrical Parameter

Symbol	Parameter				
I _{PP}	Maximum Reverse Peak Pulse Current				
V _C	Clamping Voltage @ I _{PP}				
V_{RWM}	Working Peak Reverse Voltage				
I _R	Maximum Reverse Leakage Current @ V _{RWM}				
I _T	Test Current				
V _{BR}	Breakdown Voltage @ I _T				
I _F	Forward Current				
V _F	Forward Voltage @ I _F				



Electrical Characteristics Ratings at 25°C ambient temperature unless otherwise specified.VF = 0.9V at IF = 10mA

Device	V _{RWM} (V)	I _R (uA) @ V _{RWM}	V _{BR} (V)@ I _T (Note 1)	I _T	V _C (V) @ I _{PP} =5 A*	V _C (V) @ Max I _{PP} *	I _{PP} (A)*	P _{PK} (W)*	C (pF)
	Max	Max	Min	mA	Тур	Max	Max	Max	Тур
LESD5.0T1G	5.0	1	6.2	1.0	11.6	18.6	9.4	174	50

^{*}Surge current waveform per Figure 1.

^{1.} V_{BR} is measured with a pluse test current I_T at an ambient temperature of 25 $^{\circ}$ C.



LESD5.0T1G

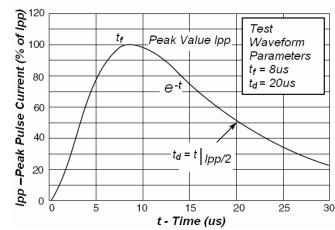


Fig1. Pulse Waveform

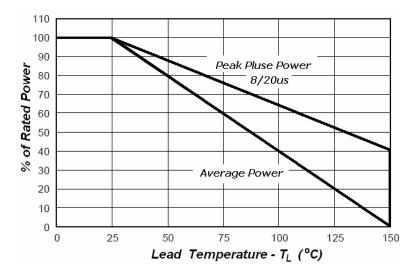


Fig3.Power Derating

Application Note

Electrostatic discharge (ESD) is a major cause of failure in electronic systems. Transient Voltage Suppressors (TVS) are an ideal choice for ESD protection. They are capable of clamping the incoming transient to a low enough level such that damage to the protected semiconductor is prevented.

Surface mount TVS offer the best choice for minimal lead inductance. They serve as parallel protection elements, connected between the signal line to ground. As the transient rises above the operating voltage of the device, the TVS becomes a low impedance path diverting the transient current to ground. The LESD5.0T1G is the ideal board evel protection of ESD sensitive semiconductor components.

The tiny SC70 package allows design flexibility in the design of high density boards where the space saving is at a premium. This enables to shorten the routing and contributes to hardening againt ESD.

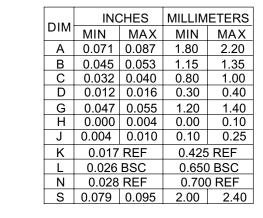


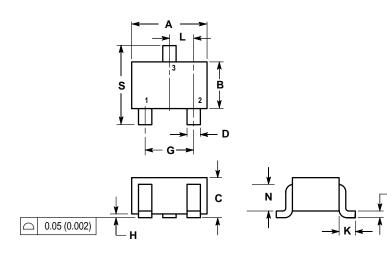
LESD5.0T1G

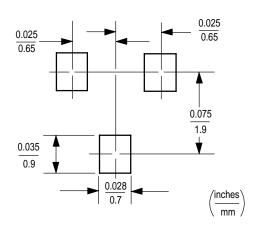
SC-70/SOT-323

NOTES:

- 1. DIMENSIONING AND TOLERANCING PER ANSI Y14.5M, 1982.
- 2. CONTROLLING DIMENSION: INCH.

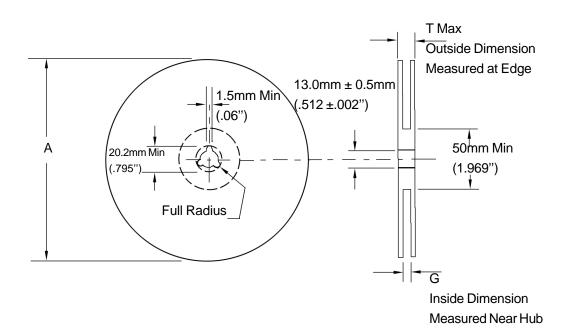








EMBOSSED TAPE AND REEL DATA FOR DISCRETES



Size	A Max	G	T Max
8 mm	330mm	8.4mm+1.5mm, -0.0	14.4mm
	(12.992")	(.33"+.059", -0.00)	(.56")

Reel Dimensions

Metric Dimensions Govern — English are in parentheses for reference only

Storage Conditions

Temperature: 5 to 40 Deg.C (20 to 30 Deg. C is preferred)

Humidity: 30 to 80 RH (40 to 60 is preferred)

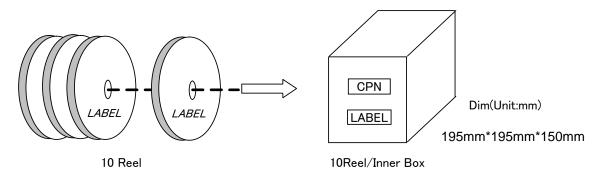
Recommended Period: One year after manufacturing

(This recommended period is for the soldering condition only. The characteristics and reliabilities of the products are not restricted to

this limitation)

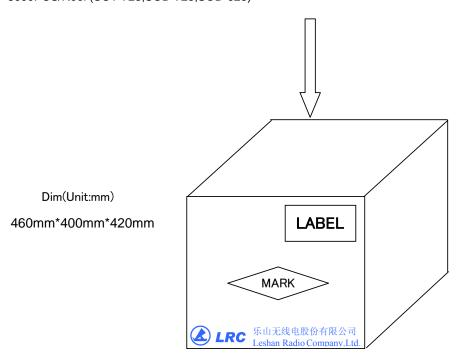
www.DataSheet4U.com

Shipment Specification



3000PCS/Reel 8000PCS/Reel (SOT-723,SOD-723,SOD-923)

30KPCS/Inner Box 80KPCS/Inner Box (SOT-723,SOD-723,SOD-923)



12 Inner Box/Carton

360KPCS/Carton 960KPCS/Carton (SOT-723,SOD-723,SOD-923)