

# **ULTRA LOW CAPACITANCE ESD PROTECTION COMPONENT**

#### DESCRIPTION

The P0603V24 is an ultra low capacitance ESD component designed to protect very high-speed data interfaces. The device has a typical capacitance of only 0.05pF (I/O to GND) and is compatible with the ESD immunity requirements of IEC61000-4-2.

### **FEATURES**

- Compatible with IEC 61000-4-2 (ESD): Air 15kV, Contact 8kV
- Low Leakage Current: 0.10μA
- Fast Response Time
- Protects One Bidirectional Line
- Ultra Low Capacitance: 0.05 pF (Typical)
- RoHS Compliant
- REACH Compliant

# **MECHANICAL CHARACTERISTICS**

- 0603 Package
- Approximate Weight: 0.44 milligrams
- · Lead-Free Plating
- Solder Reflow Temperature:
- Lead-Free Sn/Ag/Cu, 96/3.5/0.5: 260-270°C
- 8mm Tape and Reel Per EIA Standard 481
- Flammability Rating UL 94V-0

# **APPLICATIONS**

- HDMI
- DVI
- Display Port
- Unified Display Interface (UDI)
- Mobile Display Digital Interface (MDDI)
- Gigabit Ethernet
- USB2.0 & USB3.0
- IEEE 1394 Interface

# **PIN CONFIGURATION**



# TYPICAL DEVICE CHARACTERISTICS

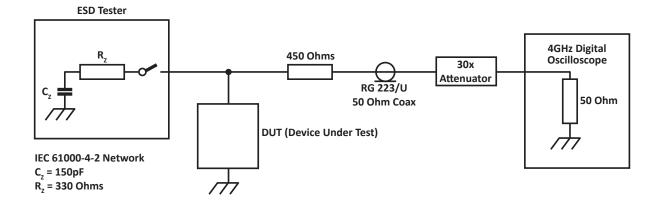
MAXIMUM RATINGS @ 25°C Unless Otherwise Specified							
PARAMETER	SYMBOL	VALUE	UNITS				
Operating Temperature	T <sub>A</sub>	-40 to 90	°C				
Storage Temperature	T <sub>stg</sub>	-55 to 125	°C				
Solder Temperature - 10s	T <sub>L</sub>	260	°C				

ELECTRICAL CHARACTERISTICS PER LINE @ 25°C Unless Otherwise Specified								
PART NUMBER	RATED STAND-OFF VOLTAGE	STAND-OFF TRIGGER		STAND-OFF TRIGGER CLAMPING VOLTAGE VOLTAGE	MAXIMUM LEAKAGE CURRENT (Note 2)	TYPICAL CAPACITANCE		
	V <sub>wm</sub> VOLTS	V <sub>T</sub> VOLTS	V <sub>c</sub> VOLTS	@V <sub>wм</sub> Ι <sub>D</sub> μΑ	@0V, 1MHz C <sub>,</sub> pF			
P0603V24	24.0	350	35.0	0.10	0.05			

#### **NOTES**

- 1. Trigger and Clamping Voltage are measured per IEC 61000-4-2, 8kV contact discharge method.
- 2. After reliability tests such as high temperature storage, temp cycle, continuous ESD strikes, the maximum leakage current is less than 10µA.

# FIGURE 1 ESD CLAMPING TEST



# TYPICAL DEVICE CHARACTERISTICS

FIGURE 2
TYPICAL ESD WAVEFORM

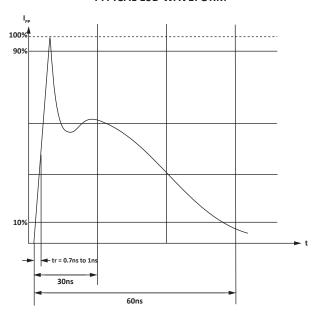
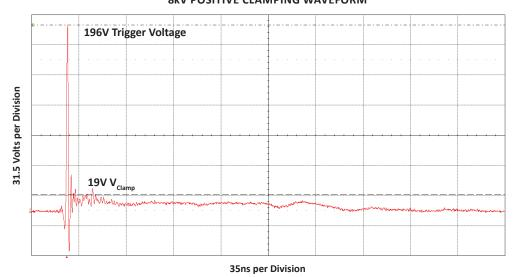
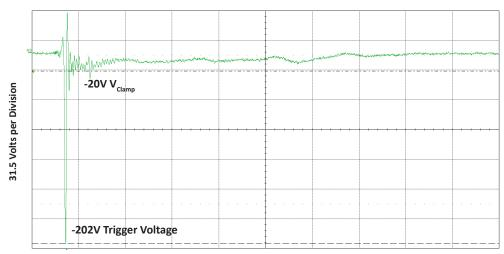


FIGURE 3
8kV POSITIVE CLAMPING WAVEFORM



# **TYPICAL DEVICE CHARACTERISTICS**

# FIGURE 3 8kV NEGATIVE CLAMPING WAVEFORM



35ns per Division

# **SOLDER REFLOW INFORMATION**

PRINTED CIRCUIT BOARD RECOMMENDATIONS					
PARAMETER	VALUE				
Pad Size on PCB	0.275mm				
Pad Shape	Rectangular				
Pad Definition	Non-Solder Mask Defined Pads				
Solder Mask Opening	0.325mm				
Solder Stencil Thickness	0.150mm				
Solder Stencil Aperture Opening (Laser cut, 5% tapered walls)	0.330mm				
Solder Paste Type	No Clean				
Pad Protective Finish	OSP (Entek Cu Plus 106A)				
Tolerance - Edge To Corner Ball	±50μm				
Solder Ball Side Coplanarity	±20μm				
Maximum Dwell Time Above Liquidous (183°C)	60 seconds				
Soldering Maximum Temperature	270°C				

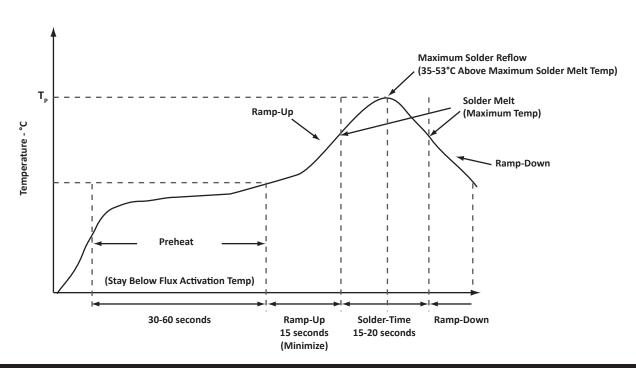
# **REQUIREMENTS**

Temperature:

 $T_{_{D}}$  for Lead-Free (Sn/Ag/Cu): 260-270°C

T<sub>p</sub> for Tin-Lead: 240-245°C

Preheat time and temperature depends on solder paste and flux activation temperature, component size, weight, surface area and plating.



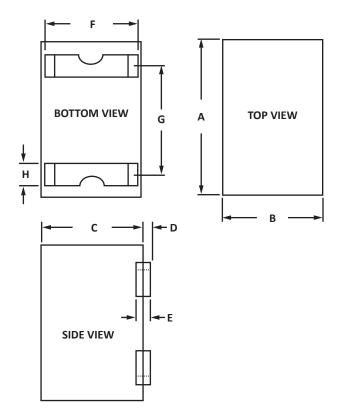


# PROFEK DEVICES Only One Name Means Profek Tion\*

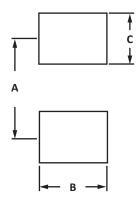
# **0603 PACKAGE INFORMATION**

OUTLINE DIMENSIONS							
DIM	MILLIN	IETERS	INCHES				
	MIN	MAX	MIN	MAX			
А	1.45	1.75	0.057	0.079			
В	0.70	0.95	0.028	0.037			
С	0.43	0.63	0.017	0.025			
D	0.00	0.05	0.00	0.002			
Е	0.125 REF		0.005 REF				
F	0.70	0.80	0.028	0.031			
G	1.30 BSC		0.051 BSC				
Н	0.45	0.55	0.018	0.022			
NOTES							

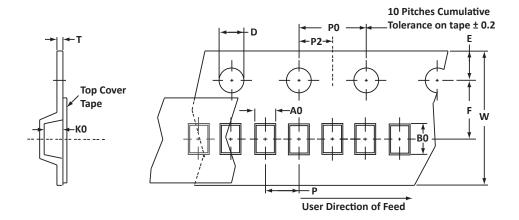
1. Controlling dimension: millimeters.



PAD LAYOUT DIMENSIONS						
DIM	MILLIMETERS	INCHES				
DIIVI	NOM	NOM				
Α	1.35	0.053				
В	0.95	0.037				
С	0.65	0.026				
NOTES 1. Controlling dimension: millimeters						



# **TAPE AND REEL**



SPECIFICATIONS												
REEL DIA.	TAPE WIDTH	A0	В0	ко	D	E	F	w	P0	P2	Р	tmax
178mm (7")	8mm	1.10 ± 0.05	1.90 ± 0.10	0.70 ± 0.05	1.55 ± 0.10	1.75 ± 0.10	3.50 ± 0.05	8.00 ± 0.30	4.00 ± 0.10	2.00 ± 0.05	2.00 ± 0.05	0.25

# NOTES

- 1. Dimensions are in millimeters.
- 2. Surface mount product is taped and reeled in accordance with EIA-481.
- 3. Suffix T710 = 7" Reel 10,000 pieces per 8mm tape.

ORDERING INFORMATION							
BASE PART NUMBER LEADFREE SUFFIX TAPE SUFFIX QTY/REEL REEL SIZE TUBE QTY							
P0603V24	N/A	-T710	10,000	7"	N/A		
This device is only available in a Lead-Free configuration.							



# **COMPANY INFORMATION**

#### **COMPANY PROFILE**

In business more than 25 years, ProTek Devices™ is a privately held semiconductor company. The company offers a product line of overvoltage protection and overcurrent protection components. These include transient voltage suppressor array (TVS arrays) avalanche breakdown diode, steering diode TVS array and electronics SMD chip fuses. These components deliver circuit protection in electronic systems from numerous overvoltage and overcurrent events. They include lightning; electrostatic discharge (ESD); nuclear electromagnetic pulses (NEMP); inductive switching; and electromagnetic interference (EMI) / radio frequency interference (RFI). ProTek Devices also offers LED wafer die for ESD protection and related high frequency products. ProTek Devices is ISO 9001:2015 certified.

#### **CONTACT US**

#### **Corporate Headquarters**

2929 South Fair Lane Tempe, Arizona 85282 USA

#### By Telephone

General: 602-431-8101

Sales: & Marketing: 602-414-5109 Customer Service: 602-414-5114

Product Technical Support: 602-414-5107

#### By Fax

General: 602-431-2288

## By E-mail:

Asia Sales: <a href="mailto:asiasales@protekdevices.com">asiasales@protekdevices.com</a>
Europe Sales: <a href="mailto:europesales@protekdevices.com">europesales@protekdevices.com</a>
U.S. Sales: <a href="mailto:ussales@protekdevices.com">ussales@protekdevices.com</a>

Distributor Sales: <a href="mailto:distysales@protekdevices.com">distysales@protekdevices.com</a> Customer Service: <a href="mailto:service@protekdevices.com">service@protekdevices.com</a> Technical Support: <a href="mailto:support@protekdevices.com">support@protekdevices.com</a>

#### ProTek Devices (Asia Pacific) Pte. Ltd.

8 Ubi Road 2, #06-19

Zervex

Singapore - 408538 Tel: +65-67488312 Fax: +65-67488313

#### Web

www.protekdevices.com

COPYRIGHT © ProTek Devices 2014 - This literature is subject to all applicable copyright laws and is not for resale in any manner.

SPECIFICATIONS: ProTek reserves the right to change the electrical and or mechanical characteristics described herein without notice

DESIGN CHANGES: ProTek reserves the right to discontinue product lines without notice and that the final judgement concerning selection and specifications is the buyer's and that in furnishing engineering and technical assistance. ProTek assumes no responsibility with respect to the selection or specifications of such products. ProTek makes no warranty, representation or guarantee regarding the suitability of its products for any particular purpose, nor does ProTek assume any liability arising out of the application or use of any product or circuit and specifically disclaims any and all liability without limitation special, consequential or incidental damages.

LIFE SUPPORT POLICY: ProTek Devices products are not authorized for use in life support systems without written consent from the factory.