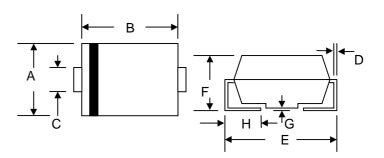


1.0A LOW VF SURFACE MOUNT GLASS PASSIVATED SUPERFAST DIODE

Features

- Glass Passivated Die Construction
- Ideally Suited for Automatic Assembly
- Low Forward Voltage Drop, High Efficiency
- Surge Overload Rating to 30A Peak
- Low Power Loss
- Super-Fast Recovery Time
- Plastic Case Material has UL Flammability Classification Rating 94V-O



Mechanical Data

- Case: SMA/DO-214AC, Molded Plastic
- Terminals: Solder Plated, Solderable per MIL-STD-750, Method 2026
- Polarity: Cathode Band or Cathode Notch
- Marking: Type Number
- Weight: 0.064 grams (approx.)
- Lead Free: For RoHS / Lead Free Version,
 Add "-LF" Suffix to Part Number, See Page 4

SMA/DO-214AC				
Dim	Min	Max		
Α	2.50	2.90		
В	4.00	4.60		
С	1.20	1.60		
D	0.152	0.305		
E	4.80	5.28		
F	F 2.00 2.44			
G	0.051	0.203		
Н	0.76	1.52		
All Dimensions in mm				

Maximum Ratings and Electrical Characteristics @TA=25°C unless otherwise specified

Characteristic		Symbol	EFS1J	Unit
Peak Repetitive Reverse Voltage Working Peak Reverse Voltage DC Blocking Voltage		Vrrm Vrwm Vr	600	V
RMS Reverse Voltage		VR(RMS)	420	V
Average Rectified Output Current	@T _L = 75°C	lo	1.0	А
Non-Repetitive Peak Forward Surge (8.3ms Single half sine-wave superimp rated load (JEDEC Method)		IFSM	30	А
Forward Voltage	@I _F = 1.0A	VFM	1.25	V
Peak Reverse Current At Rated DC Blocking Voltage	@T _A = 25°C @T _A = 100°C	IRM	5.0 100	μΑ
Reverse Recovery Time (Note 1)		trr	50	nS
Typical Junction Capacitance (Note 2)	Cj	8	pF
Typical Thermal Resistance (Note 3)		R ⊕ JL	35	°C/W
Operating and Storage Temperature F	Range	Тj, Tsтg	-65 to +150	°C

Note: 1. Measured with $I_F = 0.5A$, $I_R = 1.0A$, $I_{rr} = 0.25A$. See figure 5.

- 2. Measured at 1.0 MHz and applied reverse voltage of 4.0 V DC.
- 3. Mounted on P.C. Board with 8.0mm² land area.

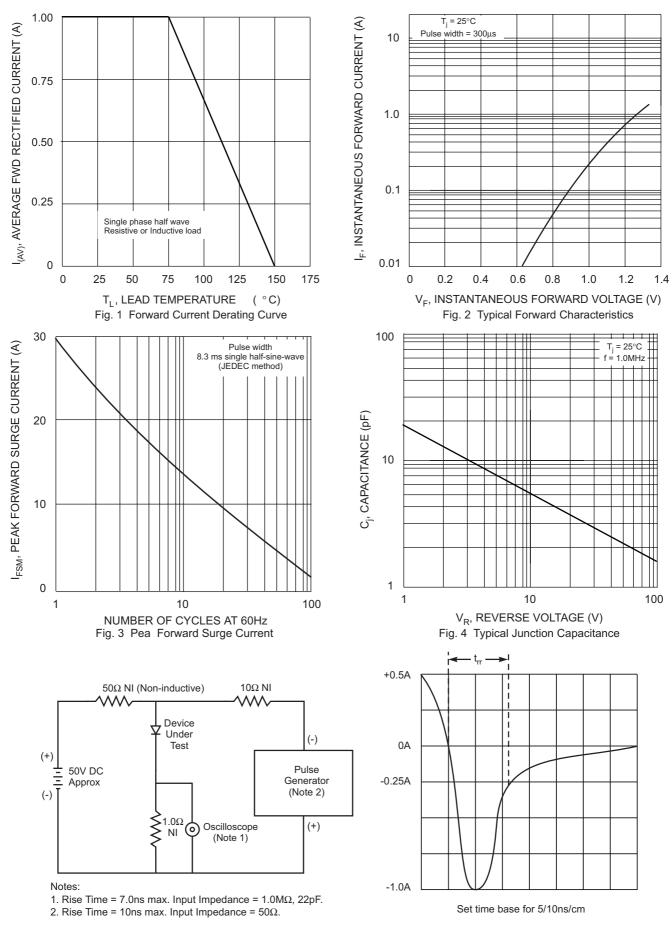
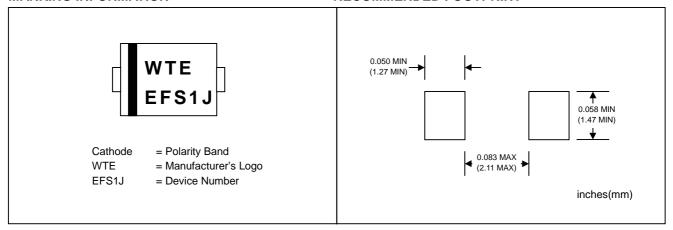


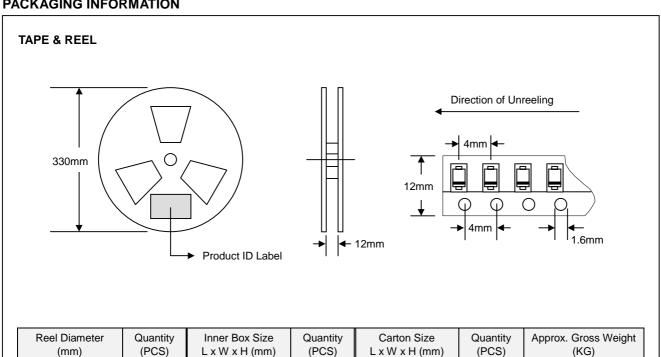
Fig. 5 Reverse Recovery Time Characteristic and Test Circuit

MARKING INFORMATION

RECOMMENDED FOOTPRINT



PACKAGING INFORMATION



Reel Diameter (mm)	Quantity (PCS)	Inner Box Size L x W x H (mm)	Quantity (PCS)	Carton Size L x W x H (mm)	Quantity (PCS)	Approx. Gross Weight (KG)
330	7,500	340 x 337 x 45	15,000	370 x 370 x 420	120,000	17.5

Note: 1. Paper reel, white or gray color.

2. Components are packed in accordance with EIA standard 481-1 and 481-2.

ORDERING INFORMATION

Product No.	Package Type	Shipping Quantity
EFS1J-T3	SMA	7500/Tape & Reel

- 1. Shipping quantity given is for minimum packing quantity only. For minimum
- order quantity, please consult the Sales Department.

 To order RoHS / Lead Free version (with Lead Free finish), add "-LF" suffix to part number above. For example, EFS1J-T3-LF. 2.

Won-Top Electronics Co., Ltd (WTE) has checked all information carefully and believes it to be correct and accurate. However, WTE cannot assume any responsibility for inaccuracies. Furthermore, this information does not give the purchaser of semiconductor devices any license under patent rights to manufacturer. WTE reserves the right to change any or all information herein without further notice.

WARNING: DO NOT USE IN LIFE SUPPORT EQUIPMENT. WTE power semiconductor products are not authorized for use as critical components in life support devices or systems without the express written approval.

Won-Top Electronics Co., Ltd.

No. 44 Yu Kang North 3rd Road, Chine Chen Dist., Kaohsiung, Taiwan

Phone: 886-7-822-5408 or 886-7-822-5410

Fax: 886-7-822-5417 Email: sales@wontop.com Internet: http://www.wontop.com

We power your everyday.

EFS1J 4 of 4 © 2006 Won-Top Electronics